

### Mahatma Education Society's

# Pillai College of Arts, Commerce & Science (Autonomous)

Affiliated to University of Mumbai New Panvel

NAAC Re-accredited 'A' Grade (3rd Cycle)

PCACS/WDC/GA/2020-21/T2

Gender Audit Report

Academic Year 2020-2021

## **INDEX**

S.N.	Contents
1.	About PCACS
2.	Profile of the College
3.	Students' Data: Curricular Aspects
]	Stadents Bata. Carricular Hopeets
4.	Students' Data: Extracurricular Activities
5.	Staff Data

#### **About PCACS**

University Grants Commission, New Delhi has conferred Autonomous Status to Pillai College of Arts, Commerce and Science on 24th June, 2019. The institution has risen from a simple beginning in 1998 to be the most popular institution catering successfully to the needs of rural, urban and global students with nine under-graduate and four post graduate programmes to over 4500 students. We are permanently affiliated to the University of Mumbai and recognized by U.G.C. under 2(f) and 12(B). The college is ISO 9001:2015 certified and is accredited by NAAC with the prestigious 'A' Grade in all the three cycles of accreditation. Our college received a grant of Rs. 9,00,000 from U.G.C. for the A.Y. 2019-20.

Taking into account our academic, infrastructure, non-academic endeavours (Social, Sports, Cultural and others) University of Mumbai conferred us with the prestigious 'Best College Award'. Recently our college received the Outstanding Institute Award by ET Now. Mahatma Education Society's Pillai Group of Institutions was felicitated as the Winner of the Best Infrastructure and Facilities award by Lokmat Group and was awarded the Premium Educational Brand of India by Economic Times. Recently our college has been ranked 5th by EducationWorld in Maharashtra under Non-Autonomous Colleges Category and 10th in Maharashtra under Autonomous Colleges Category.

## Profile of the College

1.	Name of College with contact details	Mahatma Education Society's Pillai College of Arts, Commerce & Science (Autonomous) Address: Dr. K. M. Vasudevan Pillai Campus Plot No. 10, Sector 16, New Panvel – 410 206 Maharashtra, India Contact Number:022-2745 1700/6100 Fax Number:022-2748 3208 Email: pcacs@mes.ac.in Web Site: www.pcacs.ac.in				
2.	Affiliating University Included in Section 2(f)	University of Mumbai Yes ✓	No			
	incruded in Section 2(1)	Recognition dated 21.12.2009				
	Included in 12 (B) Status	Yes✓	No			
4.	Year of establishment of college	1998 (17.10.1998)				
5.	NAAC/NBA certificate available	Yes ✓ NAAC Certificates	No			
6.	If yes, grade obtained	1st Cycle	2004-2005	A Grade		
	under NAAC	2 <sup>nd</sup> Cycle	2010-2011	A Grade		
		3 <sup>rd</sup> Cycle	2015-2016	A Grade		
	No. of courses covered under NBA	NA				
7.	Type of Institution/College (Govt./Private/Aided etc.)	Aided and Unaided (Grant-in-aid + Self Financing	; Programme)			
	Whether College is self- financed	Yes ✓ One Division of B.Com. and all other courses are self- financed	No			
8.	Whether proposal forwarded by affiliating university	Yes✓	No			
9.	Courses run by the Institute at the time of grant of autonomy	Under Graduate Courses: 1. B.Com. 2. B.Com. Accounting & 3. B.Com. Financial Mar 4. Bachelor of Managem	kets			

		5. Bachelor of Mass Media					
		6. B.Sc. I.T.					
		7. B.Sc. CS					
		8. B.Sc. Biotechnology					
		Post Graduate Courses:					
		9. M.Com. (Accountancy)					
		10. M.Sc. I.T.					
		11. M.Sc. Biotechnology					
		12.					
10.	Courses run by the Institute	Ph.D. Centre:					
	under University of	1. Accountancy					
	Mumbai	2. Business Economics					
		3. Business Policy & Administration					

### Students' Data

### **Curricular Aspects**

Table 1: Students' enrolment

S.N.	Enrolment	Males	Females	Total	Female %
1	Students' enrolment at graduation level	2286	2050	4336	47.28
2	Students' enrolment at post-graduation level	136	305	441	69.16
	Total	2422	2355	4777	49.30

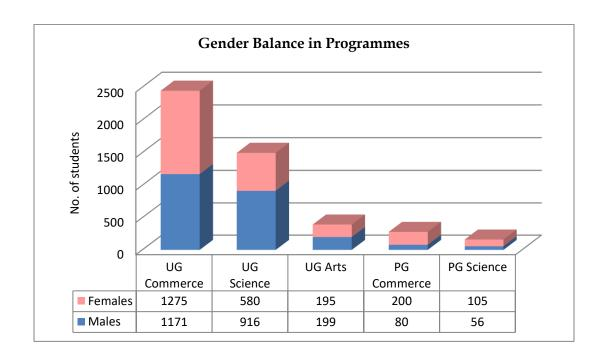
Girl students at undergraduate level are 47.28% and at post graduate level 69.16%. The overall percentage is 49.30.

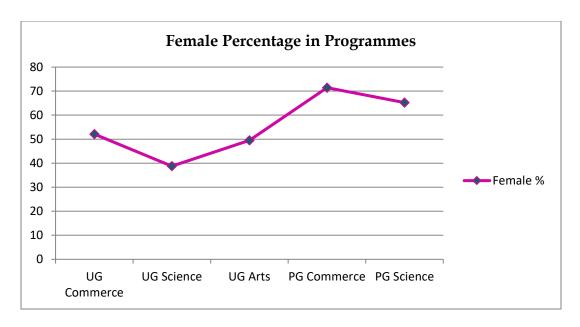
Table 2: Students' enrolment at various social categories

S.N.	Categories	Males	Females	Total	Female %
1	SC	158	153	311	49.20
2	ST	13	13	26	50.00
3	NT A	4	2	6	33.33
4	NT B	13	16	29	55.17
5	NT C	23	20	43	46.51
6	NT D	9	11	20	55.00
7	OBC	354	329	683	48.17
8	SBC	35	28	63	44.44
9	Open	1448	1499	2947	50.87
10	Minority	365	284	649	43.76
	Total	2422	2355	4777	49.30

Table 3: Gender balance in programmes

S.N.	Programmes	Males	Females	Total	Female %
1	B.Com.	397	383	780	49.10
2	B.A.F.	248	399	647	61.67
3	B.M.S.	429	406	835	48.62
4	B.F.M.	97	87	184	47.28
	Total	1171	1275	2446	52.13
5	B.Sc.I.T.	532	230	762	30.18
6	B.Sc.C.S.	333	178	511	34.83
7	B.Sc.B.T.	51	172	223	77.13
	Total	916	580	1496	38.77
8	B.M.M.	199	195	394	49.49
9	M.Com.	80	200	280	71.43
10	M.Sc.I.T.	44	48	92	52.17
11	M.Sc.B.T.	12	57	69	82.61
	Total	56	105	161	65.22



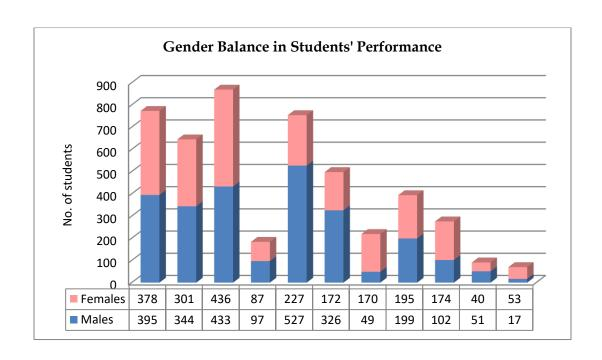


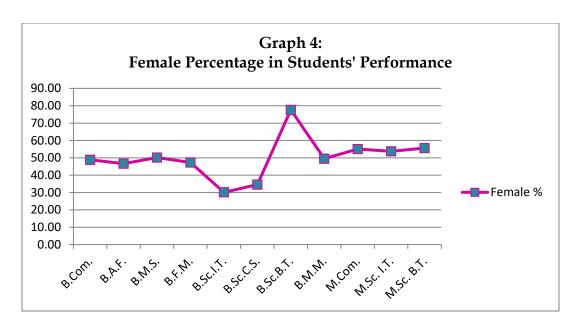
Girl students at undergraduate commerce are 52.13% followed by undergraduate arts at 49.49% and 38.77% for undergraduate science. For postgraduate commerce 71.43% and postgraduate science it is 65.22%.

Table 5: Students' performance at FY, SY and TY examination

S.N.	Students' Performance	Class	Males	Females	Total	Female %
		F.Y.	144	140	284	49.30
1	B.Com.	S.Y.	130	107	237	45.15
'	D.Com.	T.Y.	121	131	252	51.98
		Total	395	378	773	48.90
		F.Y.	100	155	255	60.78
2	B.Com. Accounting &	S.Y.	119	73	192	38.02
	Finance	T.Y.	125	73	198	36.87
		Total	344	301	645	46.67
		F.Y.	178	145	323	44.89
2	DMC	S.Y.	142	151	293	51.54
3	B.M.S.	T.Y.	113	140	253	55.34
		Total	433	436	869	50.17
	B.Com. Financial Markets	F.Y.	40	32	72	44.44
4		S.Y.	31	26	57	45.61
4		T.Y.	26	29	55	52.73
		Total	97	87	184	47.28
	B.Sc. I.T.	F.Y.	183	72	255	28.24
5		S.Y.	171	81	252	32.14
3	D.5C. 1.1.	T.Y.	173	74	247	29.96
		Total	527	227	754	30.11
		F.Y.	124	62	186	33.33
6	D.C. C.C	S.Y.	119	63	182	34.62
0	B.Sc. C.S.	T.Y.	83	47	130	36.15
		Total	326	172	498	34.54
		F.Y.	17	61	78	78.21
7	DC. DT	S.Y.	21	57	78	73.08
'	B.Sc. B.T.	T.Y.	11	52	63	82.54
		Total	49	170	219	77.63
		F.Y.	65	66	131	50.38
8	RMM	S.Y.	59	68	127	53.54
0	B.M.M.	T.Y.	75	61	136	44.85
		Total	199	195	394	49.49
9	M Com	F.Y.	66	77	143	53.85
9	M.Com.	S.Y.	36	97	133	72.93

		Total	102	174	276	63.04
		F.Y.	27	20	47	42.55
10	M.Sc. I.T.	S.Y.	24	20	44	45.45
		Total	51	40	91	43.96
	M.Sc. B.T.	F.Y.	8	28	36	77.78
11		S.Y.	9	25	34	73.53
		Total	17	53	70	75.71
	Drop out girl students		49	20	69	28.99





Out of the total 69 dropout students number of girl students is 20. The girl students enrolled in the academic year were 2355 out of which dropout rate is 20.

Table 6: Certificate / Value added courses

S.N.	Certificate / Value added courses	Males	Females	Total	Female %
1	Advanced Tally ERP .9	5	15	20	75.00
2	Certificate Course in Financial Planning	7	16	23	69.57
3	NISM certification Equity Derivatives	7	7	14	50.00
4	Certificate course on Digital Marketing	28	27	55	49.09
5	Soft Skills	5	12	17	70.59
6	Tally	7	16	23	69.57
7	DIGISAS - MBA Fundas	14	23	37	62.16
8	Data Science	11	22	33	66.67
9	Clinical Data Management	8	33	41	80.49
10	Global Environment Management	9	35	44	79.55
11	British council	19	13	32	40.63
12	Certificate course in Tax accountant plus	20	39	59	66.10

13	Diploma in HSM	3	27	30	90.00
14	Certification in soft skills & management	24	30	54	55.56
15	Leadership & Soft Skills	4	10	14	71.43
	Total	171	325	496	65.52

15 certificate courses were conducted in the academic year. The participation by girl students is 65.52%.

Table 7: Usage of library by students

S.N.	Library books	Males	Females	Total	Female %
1	Issue of library books	86	120	206	58.25
2	Books issued under book bank scheme by the students	26	36	62	58.06

As per the library committee report issue of library books and books issued under book bank scheme by the girl students were more than boy students.

Table 8: Scholarships' availed by students

S	S.N.	Scholarships	Males	Females	Total	Female %
	1	No. of scholarships awarded to the students	8	10	18	55.56
	2	Amount of scholarship awarded to students	Rs.40,000	Rs.50,000	Rs.90,000	

Out of the total 18 scholarships awarded to the students number bod scholarships availed by girl students was 10 amounting to Rs. 50,000.

## **Extracurricular Activities**

Table 9: Participation in extracurricular activities

S.N.	Activities	Name of the event	Males	Females	Total	Female Percentage
1	G. 1 . /	REMINISCE	22	29	51	56.86
2	Students' council	FRESHERS DAY	24	36	60	60.00
3	participation	TALENT SAGA	29	58	87	66.67
	participation	Total	75	123	198	62.12
4		Session on Understanding Uncertainty	12	17	29	58.62
5	N.S.S.	Stem Cell Transplant Awareness	32	30	62	48.39
		Total	44	47	91	51.65
6	D.L.L.E.	DLLE Student Registration	29	74	103	71.84
7		International women's day quiz	112	507	619	81.91
8		National seminar on women rights	84	44	128	34.38
9	Women	Hormonal Imbalance and pranic healing	0	149	149	100.00
10	Development Cell	Empowering women education through entrepreneurship	530	355	885	40.11
11		SIBC and WDC observance of International Women's Day, 2021	220	119	339	35.10
		Total	946	1174	2120	55.38
12	Avishkar Research Convention	Student participation	15	39	54	72.22
13		International Webinar on "Current Perspectives in Environment Management"	180	334	514	64.98
14	ENACT	Webinar on "Mangroves – Distribution, Adaptation, Biodiversity and Conservation"	36	185	221	83.71

		Total	216	519	735	70.61
15	Nature club	Online quiz was conducted on environmental awareness	75	165	235	70.21
16		Lockdown Talent Show Round	1	8	9	88.89
17	Biotech	Workshop on Biofertilizers Production	19	93	113	82.30
18	association	UKIYO- Consortia- An Intercollegiate Fest	19	57	72	79.17
19		QUIZ CONTEST	14	60	80	75.00
		Total	53	218	274	79.56
20		Data Science-Transforming the digital world	44	34	78	43.59
21	Computer association	Career Trends In Computer Science	123	46	169	27.22
22		Carrer Couselling Webinar	90	70	160	43.75
		Total	257	150	407	36.86
23		The Startup Model	75	54	129	41.86
24	_	IDEATION-The first step in the journey	20	24	44	54.55
25		Entrepreneurship Development phases: Millennial's business without a million.	25	20	45	44.44
26	Entrepreneur	How to analyse whether your business idea is feasible?	45	37	82	45.12
27	Development Programme	BOOTSTRAPPING: Initiating the journey	60	85	145	58.62
28		Entrepreneurial Challenges	105	142	247	57.49
29		Mentoring Session with Successful Start-up Founders	25	27	52	51.92
30		How to register your company?	97	110	207	53.14
		Total	452	499	951	52.47
31		Guess the Price-Quiz	40	51	91	56.04
32	Finanza association	Webinar on Goal Setting and Mind Management	92	137	229	59.83
		Total	132	188	320	58.75

33		Photography Competition	7	8	15	53.33
34	T :(	Creative Writing Competition	5	9	14	64.29
35	Literary association	Poem Recitation	4	10	14	71.43
36	association	Essay Competition	3	4	7	57.14
		Total	19	31	50	62.00
39		Webinar on Risk Mitigation and Crisis Management	120	81	201	40.30
40	Management association	Alumni Talk by Priyanka Jawalgaonkar on Entrepreneurship	106	99	205	48.29
41	association	"Careers & Overview of Financial & Securities Market post COVID 2021"	102	96	198	48.48
		Total	328	276	604	45.70
42		One Day Webinar "Introduction to Forex and Equity Market"	57	74	131	56.49
43	markets	M1(1 D-1(T)(1		55	95	57.89
44		Online financial Education workshop for "Global money week"	47	56	103	54.37
	]	Total	97	185	226	81.86
45	3.6.1	Sudoku competition	26	22	48	45.83
46	Mathematics association	Numerical Ability Test	8	8	16	50.00
	association	Total	34	30	64	46.88
47	Arts & Media association	Photography Competition	7	8	15	53.33
48	Marathi Vangmaya Mandal Shiv Jayanti Celebration(Offline event)		14	11	25	44.00
49		Incubation cell (Staff)	3	4	7	57.14
50	Incubation Cell	Rewiring ourselves through behaviour management for incubation and innovation	14	51	65	78.46
51		Field visit to Maker's Studio	7	6	13	46.15

52		We All are Entrepreneurs	26	29	55	52.73
53		Field visit-Incubation Unit - Centre for Incubation and Business Acceleration (CIBA)	2	4	6	66.67
54		Orientation On Incubation Support	4	5	9	55.56
55		Workshop on Corporate branding	12	51	63	80.95
56		Webinar on Accelerators/ Incubation – Opportunities for Students & Faculties – Early stage Entrepreneurs	25	39	64	60.94
		Total	93	189	282	67.02
57		Innovation cell (Staff)	1	6	7	85.71
58		Why startups fail or succeed?	20	32	52	61.54
59		How to design prototype?	37	18	55	32.73
60	Innovation cell	Validating a prototype for a good startup	37	30	67	44.78
61	cen	Relevance of Market Research for New Business	12	11	23	47.83
62		Freelancing: can it be a starup?	23	5	28	17.86
		Total	130	102	204	50.00
63		IPR Cell (Staff)	2	4	6	66.67
64		IPR Club (Students)	2	5	7	71.43
65	IPR	Participation in Webinars (Online)	85	255	340	75.00
		Total	89	264	557	47.40

Out of 65 activities conducted under 20 committees and associations it was observed that overall girl students participation is more than boy students.

### Staff Data

Table 10: Staff in various academic and administrative positions

S.N.	Particulars	Position	External/ Internal	Males	Females	Total	Female %
1	Number of teaching staff			10	57	67	85.07
2	Number of non-teaching staff and support staff			14	10	24	41.67
3	Administrative position in the institution			3	15	18	83.33
		Associate Professor		1	4	5	80.00
4	Teaching position in the	Assistant Professor		4	14	18	77.78
	institution	Teachers with consolidated pay		5	39	44	88.64
		Total		10	57	67	85.07
	Approved and unapproved teachers in the institution	Approved		5	18	23	78.26
5		Unapproved		5	39	44	88.64
		Total		10	57	67	85.07
	Teaching experience in the institution	Less than 5 years		2	19	21	90.48
		5 -10 years		4	12	16	75.00
6		10-15 years		2	18	20	90.00
		Above 15 years		2	8	10	80.00
		Total		10	57	67	85.07
		Post graduate		4	26	30	86.67
		M.Phil.			10	10	100.00
	Qualifications	Ph.D.		3	12	15	80.00
7	of teaching	N.E.T./S.E.T.		3	7	10	70.00
	staff	M.B.A.			1	1	100.00
		Professional		4.5	1	1	100.00
		Total	T . 4	10	57	67	85.07
	Members of		Internal	1	2	3	66.67
8	various	Governing Body	External	7	2	9	22.22
	statutory		Total	8	4	12	33.33

committees	Academic	Internal	2	12	14	85.71
and other	Council	External	3	4	7	57.14
associations in	Council	Total	5	16	21	76.19
the institution	Finance	Internal	1	1	2	50.00
	Committee	External	4	0	4	0.00
	Commutee	Total	5	1	6	16.67
	BOS of Business	Internal	0	4	4	100.00
	Management	External	3	3	6	50.00
	BOS of B.Com. Accounting &	Internal	2	4	6	66.67
	Finance	External	3	4	7	57.14
	BOS of Multimedia &	Internal	1	4	5	80.00
	Mass Communication	External	2	4	6	66.67
	BOS of Biotechnology	Internal	2	5	7	71.43
		External	3	3	6	50.00
	BOS of Commerce	Internal	1	4	5	80.00
		External	2	5	7	71.43
	BOS of Computer Science	Internal	1	4	5	80.00
		External	5	2	7	28.57
	BOS of Business	Internal	2	3	5	60.00
	Economics	External	2	3	5	60.00
	BOS of B.Com. Financial Markets	Internal	1	4	5	80.00
		External	3	2	5	40.00
	BOS of Information	Internal	1	4	5	80.00
	Technology	External	6	0	6	0.00
	BOS of	Internal	1	6	7	85.71
	Mathematics	External	3	2	5	40.00
	BOS of	Internal	2	5	7	71.43
	Accountancy	External	4	1	5	20.00
		Total	50	76	126	60.32
	C.D.C. / Planning & Evaluation Committee		4	7	11	63.64
	I.Q.A.C.		15	25	40	62.50
	Examination		2	12	14	85.71

Time table		0	11	11	100.00
Grievence Redressal Cel	1	1	5	6	83.33
Admission Committee		7	1	8	12.50
Library Committee		3	11	14	78.57
Academic Au Committee	dit	0	4	4	100.00
W.D.C		0	3	3	100.00
I.C.C.		2	12	14	85.71
N.S.S.		4	3	7	42.86
Students' Cou	ıncil	2	2	4	50.00
D.L.L.E.		0	4	4	100.00
Gymkhana Committee		4	1	5	20.00
Research Development	Cell	5	6	11	54.55
	Total	49	101	156	64.74

The proportion of women teaching staff to total teaching staff was 85.07% and for non-teaching staff and support staff is 41.67%. The number of women teachers worked in the capacity of associate professors and assistant professors had been above 75% in the institution. It was observed that women teachers were more qualified. Members of statutory committees, administrative position and other associations in the institution had more women participation.

Prepared by,

Dr. Rinkoo Shantnu

In-charge, Women Development Cell

A. A. Sukher

Certified by,

Dr. Aarti Sukheja Coordinator, IQAC

Date: 23rd April, 2021 Place: New Panvel



Dr. Gajanan Wader Principal

PRINCIPAL

Mahatma Education Society's Piliai College of Arts, Commerce & Science (Autonomous) Affiliated to University of Mumbal Dr. K. M. Vasudevan Pillai Campus, Sector-16, New Panvel - 410 206.

#### Summary and Findings

- Based on the gender audit report of the college it has been observed that the college has succeeded in maintaining gender balance.
- 2. The staff, students and authorities are aware about the need for gender balance and sensitization.
- It has been observed that there isgender balance in curricular and extracurricular activities of students and staff.
- 4. A survey was done on students to know about their awareness on gender sensitization.
- 5. It was also observed that a number of best practices like awareness programs etc. are followed in the campus.

#### Recommendations:

- More awareness program on legal rights.
- 2. Introduce self-employment training in different subjects.
- 3. Flexible working time and working from home arrangement to promote family friendly workplace.
- Gender focal team set up to motivate implementation of audit recommendation.

Dr. Neelam Shaikh

In-charge, Women Development Cell,

K.G. Joshi College of Arts & N.G. Bedekar College of Commerce,

Thane (W), Maharashtra

Date: 30th April, 2021